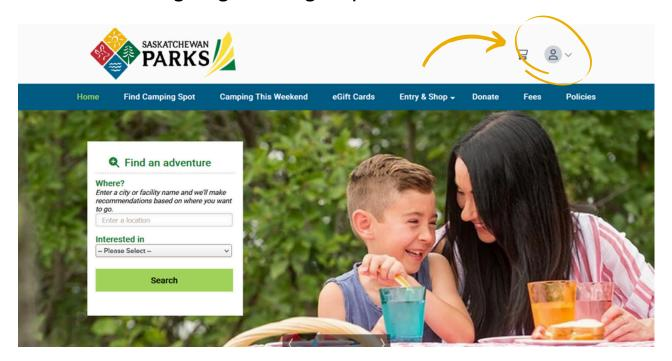

PURCHASE AN E-GIFT CARD A STEP-BY-STEP GUIDE

Step 1

Sign In or Sign Up for an account by hovering over the profile icon and clicking "Sign In / Sign Up".

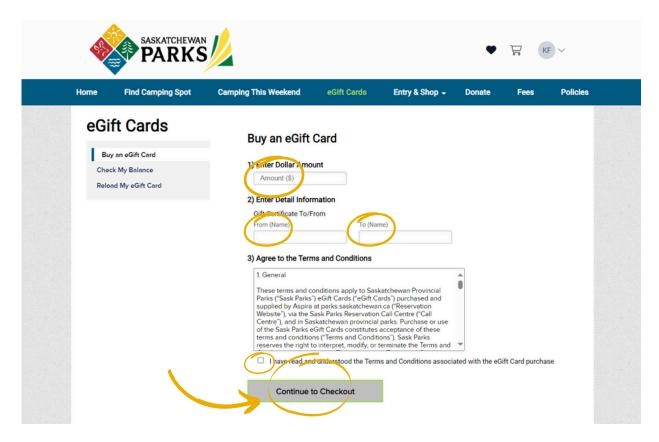


Step 2Click on "eGift Cards"

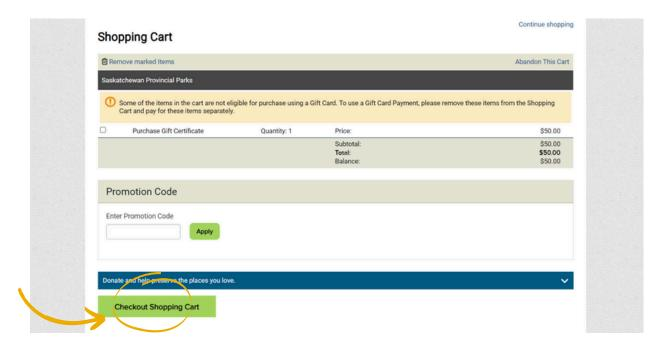


Step 3:

Enter the dollar amount, "To (Name)" and "From (Name)" details, then agree to the terms and conditions and click "Continue to Checkout".



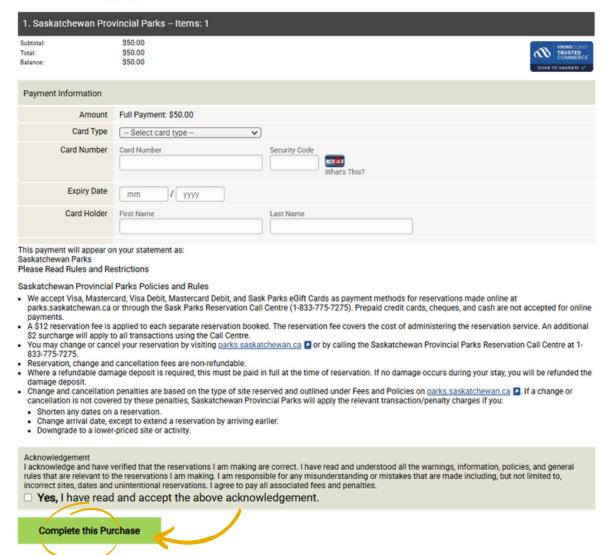
Step 4Review details and click "Checkout Shopping Cart



Step 5: Enter in your purchase info

Return To Shopping Cart

Checkout Shopping Cart



Step 6: eGift Card is emailed to your account and ready to be printed.

Once you have completed your purchase, the eGift Certificate will be sent to your email address and can be printed or forwarded to your intended recipient.



parks.saskatchewan.ca